Clipper[®] Roller Lacing Technology[™]

Parcel Handling Solutions for On-Site Installation of Clipper[®] Wire Hooks

Flexco defined quick, on-site mechanical belt fastener installation when they pioneered Roller Lacing Technology[™]. This time-proven technology allows the lacer head to be driven across the width of the lacer while the dual rollers simultaneously and gradually install the Clipper[®] wire hooks with ease and speed.







www.flexco.com

What makes the Roller Lacer® ideal for on-site installation of Clipper® Wire Hooks?







Faster.

Reliable Clipper[®] splices are typically installed in less than 15 minutes, thanks to the wide lacer widths and the use of Roller Lacing Technology[™]. Quicker installation translates to less downtime, greater productivity, and increased profits.

Easier.

- Portable Made from aircraft aluminum, the lacer remains lightweight and can be easily transported directly to the jobsite for fastener installation.
- Easy Installation Simple installation procedures, combined with the ability to clamp and secure the belt, make splicing a one-person job.

Smarter.

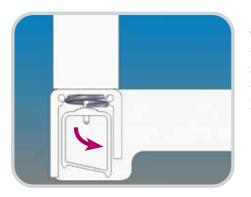
With three different models to select from you are sure to find a lacer to best fit your needs.

- Roller Lacer[®] Gold Class[™]: Ideal for customers who either have a large number of belts in their facility or where minimizing downtime is crucial. This lacer offers maximum benefits for high speed installation and minimal operator effort through the use of a cordless drill to drive the lacer head and other features. Available in 600, 900, 1200, and 1500 mm widths (24", 36', 48", 60").
- Roller Lacer[®]: A great choice for customers with wide belts who desire quick, on-site installation. Available in 2600, 900, 1200, and 1500 mm widths (24", 36', 48", 60").
- Microlacer[®]: This 350 mm (14") lacer is ideal for users with narrow belts or for low volume users.

Roller Lacer® features:


Face Strip Design:

Face Strips have been redesigned with a solid bottom layer. This 3-layer design eliminates the need for locking levers and back-up bars necessary with previous models. This has removed installation steps and improved the reliability of the lacer by eliminating two common wear items.




Belt Clamp Design:

The inner clamp beam features a textured grip surface and when clamped it helps push the belt toward the Face Strip to allow proper hook reachback.



Face Strip Storage:

Extruded slots in the lacer housing provide a secure yet easy to access storage location.



Roller Shaft Diameter:

The larger diameter shaft provides the necessary support for the rollers to fully embed the hooks into the belt for a long-lasting splice.

Exclusive Features of the Roller Lacer® Gold Class™



Lacer head is driven with an 18 volt cordless drill for quicker installation and reduced operator fatigue. (Drill not included with sale of lacer)



The clevis bracket and guide rollers provide additional stability to the lacer head and allow it to transverse with ease across the width of the lacer. The guide rollers are made of UHMW polyethylene for long wear life.



Belt Support Shelf easily guides belt into hook points, reducing operator time and effort. Carrying Strap is included for easier transportation of the lacer to the jobsite.



3

Choosing the right lacer for your needs:

Feature	Roller Lacer® Gold Class™	Roller Lacer®	Microlacer®
Ability to Drive Head with Cordless Drill	•		
Clevis Bracket/Outboard Rollers for Increased Lacer Head Stability	•		
Belt Support Shelf	•		
Carrying Strap	●		
Improved Belt Clamp	•	•	
Improved Face Strip Storage	•	•	
New Face Strip Design	•	•	•
Elimination of Locking Lever and Back Up Bar Assembly	•	•	•
Increased Roller Shaft Diameter	•	•	•
Portable Lacer for On-Site Installation	●	•	•
Available in 600, 900, 1200, 1500, & 1800 mm Widths	•	•	350 mm only
Ability to Continuous Lace Belts Wider Than Lacer Width	•	•	•

Ordering Information — Microlacer®						
Belt Width		Microlacer®				
mm	in	Ordering Number	Item Code			
350	14	MICROLACER	03368			
Ordering Information – Face Strips						
		Microlacer®				
Hook Size		Ordering Number	Item Code			
36, U	CM36	FSMAN36-MICRO	04019			
1, UX-1		FSMAN1-MICRO	04014			
2-4, U2SP-U3		FSMAN2-MICRO	04024			
4-1/2-7, U4-U7		FSMAN4-1/2-MICRO	04029			

Face Strips sold separately.

Ordering Information—Roller Lacer [®]								
Belt Width		Roller Lacer® Gold Class™		Roller Lacer®				
mm	in	Ordering Number	ltem Code	Ordering Number	ltem Code			
600	24	RL-G24	03985	RL-24	03370			
900	36	RL-G36	03986	RL-36	03371			
1200	48	RL-G48	03987	RL-48	03372			
1500	60	RL-G60	03988	RL-60	03375			
1800	72	N/A	N/A	RL-72	04055			
Ordering Information—Face Strips								
Be Wie	elt dth	Roller Lacer® Gold Class™		Roller Lacer [®]				
mm	in	Ordering Number	ltem Code	Ordering Number	ltem Code			
Hook Size; 36, UCM36								
600	24	FSGOLD36-24	04038	FSMAN36-24	04020			
900	36	FSGOLD36-36	04039	FSMAN36-36	04021			
1200	48	FSGOLD36-48	04040	FSMAN36-48	04022			
1500	60	FSGOLD36-60	04041	FSMAN36-60	04023			
1800	72	N/A	N/A	FSMAN36-72	04084			
Hook Size; 1, UX-1								
600	24	FSGOLD1-24	04034	FSMAN1-24	04015			
900	36	FSGOLD1-36	04035	FSMAN1-36	04016			
1200	48	FSGOLD1-48	04036	FSMAN1-48	04017			
1500	60	FSGOLD1-60	04037	FSMAN1-60	04018			
1800	72	N/A	N/A	FSMAN1-72	04085			
		Hook Size;	2-4, U2S	SP-U3				
600	24	FSGOLD2-24	04042	FSMAN2-24	04025			
900	36	FSGOLD2-36	04043	FSMAN2-36	04026			
1200	48	FSGOLD2-48	04044	FSMAN2-48	04027			
1500	60	FSGOLD2-60	04045	FSMAN2-60	04028			
1800	72	N/A	N/A	FSMAN2-72	04086			
		Hook Size	; 4½-7, L	J4-U7				
600	24	FSG0LD4-1/2-24	04046	FSMAN4-1/2-24	04030			
900	36	FSG0LD4-1/2-36	04047	FSMAN4-1/2-36	04031			
1200	48	FSG0LD4-1/2-48	04048	FSMAN4-1/2-48	04032			
1500	60	FSG0LD4-1/2-60	04049	FSMAN4-1/2-60	04033			
1800	72	N/A	N/A	FSMAN4-1/2-72	04087			

Face Strips sold separately.

Authorised Distributor:



240 Macpherson Road • #02-01 • Singapore 348574 Tel: +65-6484-1533 • Fax: +65-6484-1531 • E-mail: asiasales@flexco.com

Visit www.flexco.com for other Flexco locations and products.

©2018 Flexible Steel Lacing Company. 01-08-21. X5050